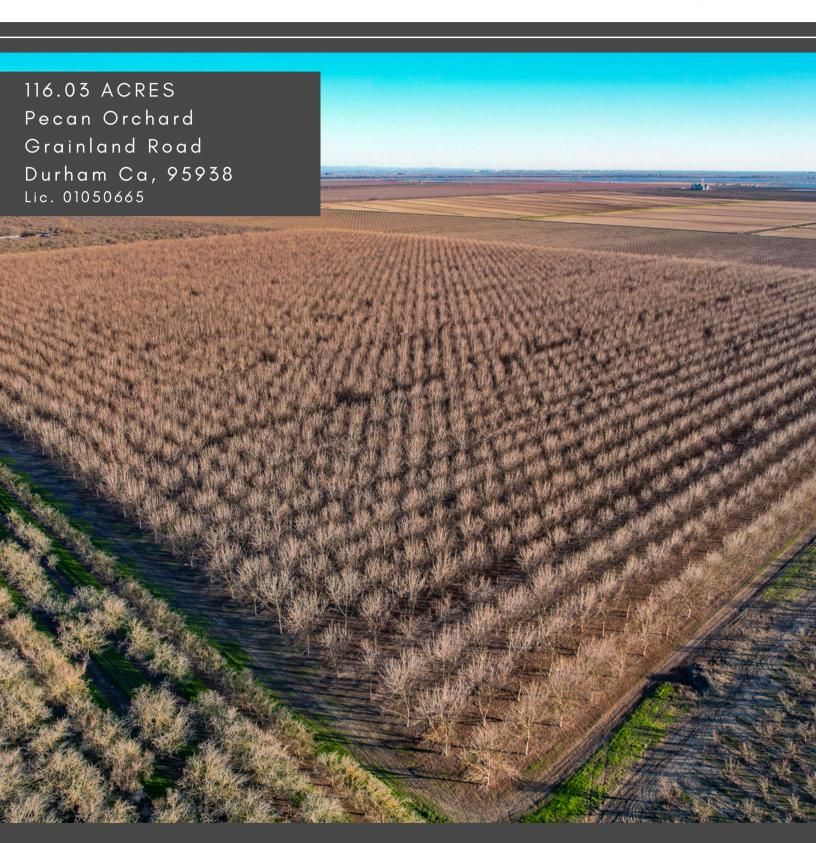
## STROMER REALTY COMPANY OF CALIFORNIA








Stromer Realty Company of California

Matt Stevenson | DRE # 02152823

530.308.5560(m) | mattestromerrealty.com



**LOCATION:** The property is located on Grainland Road in Durham, California.

**APN:** 038-100-028


**SOILS:** The soils consist of Edjobe silty clay, Esquon-Neerdobe, and Conejo clay loam. (see attached soils map for more information.)

**DESCRIPTION:** This 116.03+/- acre pecan orchard, located on Grainland Rd in Butte County, is a prime agricultural investment opportunity. Planted in 2005, the orchard features three pecan varieties: Pawnee, Shoshoni, and Wichita. The property comes equipped with solid set sprinkler system and a 125 hp well pump, newly installed in 2023, ensuring optimal water supply and efficiency. With its established orchard and state-of-the-art irrigation infrastructure, this property offers the perfect foundation for continued production or expansion. Don't miss the chance to own this productive and well-maintained orchard in Butte County.

PRICE: \$3,450,000



Stromer Realty Company of California Matt Stevenson | DRE # 02152823 530.308.5560(m) | mattestromerrealty.com





## Stromer Realty Company of California Matt Stevenson | DRE # 02152823 530.308.5560(m) | mattestromerrealty.com



SOIL CODE	SOIL DESCRIPTION	ACRES	%	CPI	NCCPI	CAP
519	Edjobe silty clay, 0 to 1 percent slopes	61.28	51.69	0	44	5w
520	Esquon-Neerdobe , 0 to 1 percent slopes	54.26	45.77	0	40	5w
420	Conejo clay loam, 0 to 1 percent slopes	3.02	2.55	0	57	1
TOTALS		118.5 6(*)	100%	-	42.5	4.9



The information contained in this brochure is from reliable sources and is believed to be correct, but is NOT guaranteed.

591 Colusa Ave., Yuba City, CA 95991 | 530.671.2770 | www.stromerrealty.com

